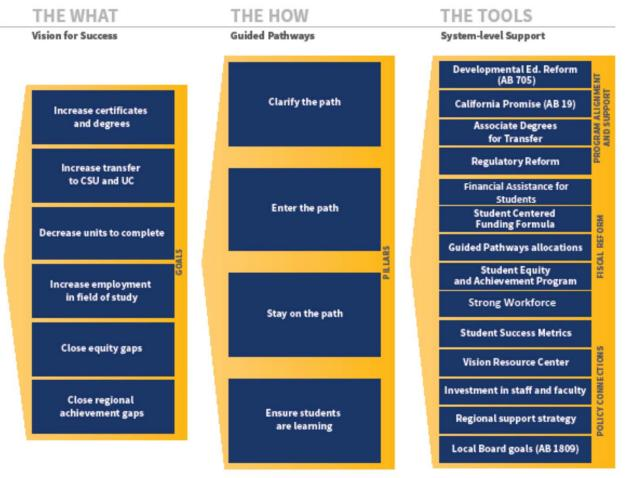


Dr. Sean C. Hancock Vice Chancellor Student and Institutional Success Joint Academic Senate Meeting 1/24/2019

# Alignment of Resources and Programs



## **Nision for Success**

- @Increase completions by 20%
- @Increase transfers to UC or CSU by 35%
- Tecrease units accumulated from 87 to 79
- Increase employment in field of study from 60% to 76%
- Reduce the equity gaps for all measures by 40% (5 yrs), closing gaps within 10 years
- Close regional achievement gaps for all measures within 10 years

## Student Success Metrics

#### **Student Success Metrics**

- Student Type
  - 🗢 All
  - ✤ Adult Ed/ESL Students
  - Short-Term Career Ed Students
  - Degree/Transfer Students
  - Undecided/Other Students
- Learning Progress
  - Completed Both Transfer-Level Math and English
  - Skill Gains (advance CB 21 levels below transfer designation)
  - ✤ Course Success Rate
- Momentum
  - Earned 9+ Career Education Units
  - ✤ Completed Level of Education
  - Completed Non-Credit Workforce Milestone
  - Successfully Completed Unit Thresholds in the Fall
  - Successfully Completed Unit Thresholds in the Academic Year
  - Retained from Fall to Spring

## Student Success Metrics

### Student Success Metrics

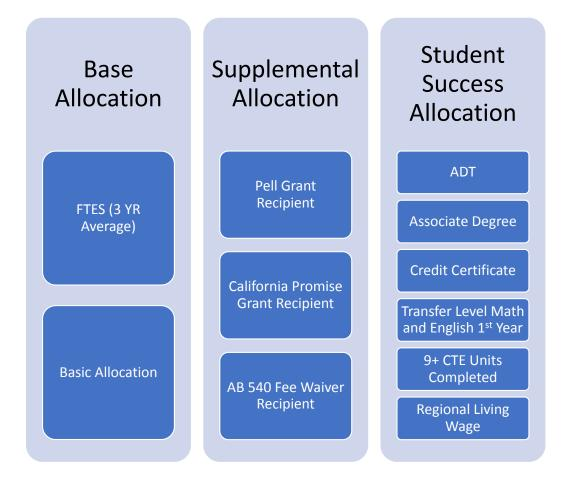
### Success

- Earned a Degree or Certificate (16 or more units)
- ✤ Transferred to a Four-Year University
- Transitioned to Postsecondary or Earned an Award
- ✤ Average Number of Units Accumulated by Associate Degree Earners
- Employment
  - Secured Employment
  - ✤ Job Closely Related to Field
- Earnings
  - Regional Living Wage Obtained (1 year after completion)
  - Median change in Earnings

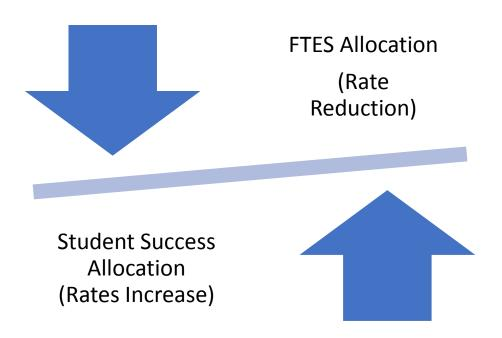
### • TCR (Total Calculated Revenue Model)

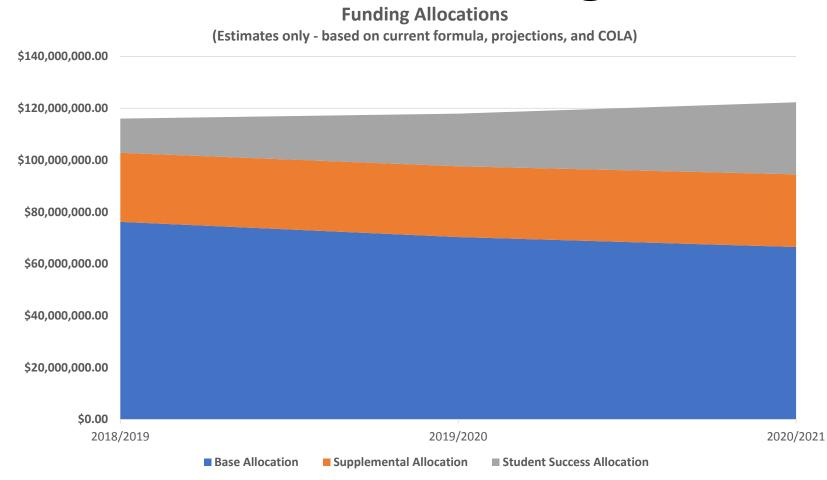
YEAR	2015-2016	2016-2017	2017-2018
FTES	18,749	19,085	17,180

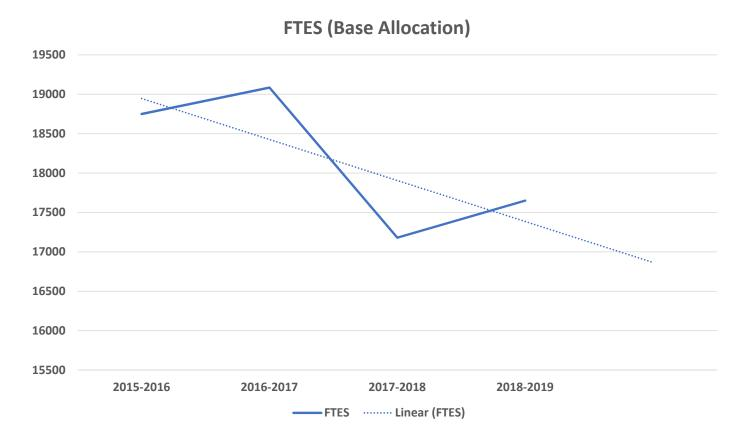
- Received Stabilization Funding in 2017-2018
- Funding Reduction for 2018-2019 if not for SCFF
- 2018-2019 College Could Choose Between:
  - SCFF (Student Centered Funding Formula) Calculation
  - 2017-2018 TCR (Total Calculated Revenue), adjusted by 2018-2019 COLA

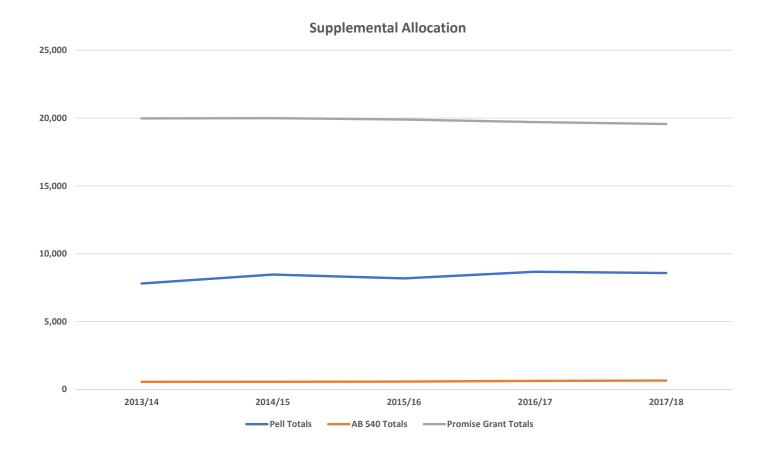


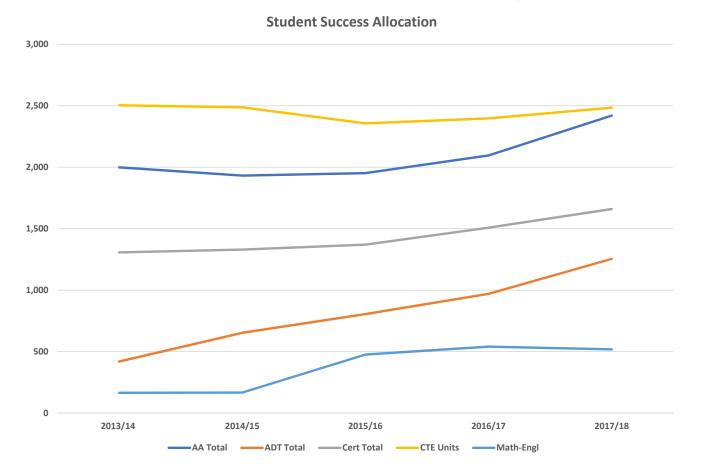
Adjustment to 60%, 20%, 20% 2020-2021
















# ALIGNMENT VISION METRICS FUNDING